

Fluctuating feed-in of renewable energies – how German operators tackle technical and economical challenges New Delhi, 16 December 2016 Dr. Oliver Then





1. Who is VGB?

2. Framework and German energy market

3. Flexibility and system stability: flexible conventional fleet

4. Flexibility and system stability: storage options

5. Conclusions and outlook



VGB PowerTech e.V.|FOLIE 2

1. VGB PowerTech – who we are





...to support our members in their operational business. ...to support our members in strategic challenges.

...to be a key contact for international energy stakeholders.

- We have 484 members in 35 countries, over 90% are European based
- We represent an installed capacity of 458 GW based on this energy mix:





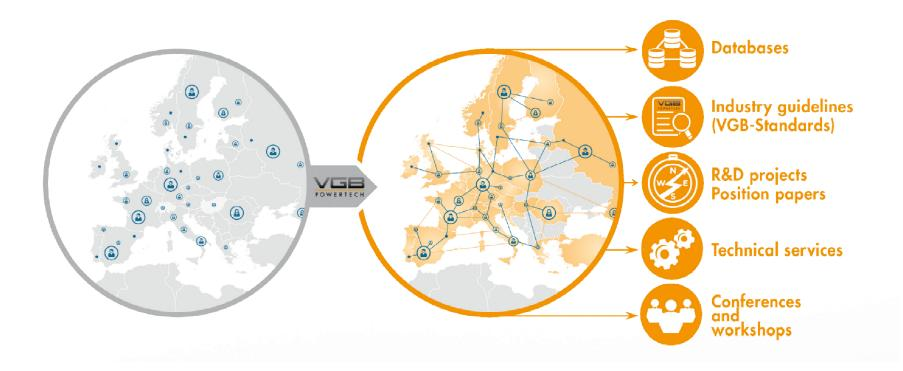
VGB is the European Competence Center of Heat and Power Generators. Founded in 1920 it is based on a voluntary association of companies active in the energy business.



1. VGB PowerTech – how we work



Over 1,700 experts are active in the VGB network.



VGB facilitates the exchange of experiences between the experts and document and disseminate the results for the benefit of all members.



1. Long-term co-operation with India





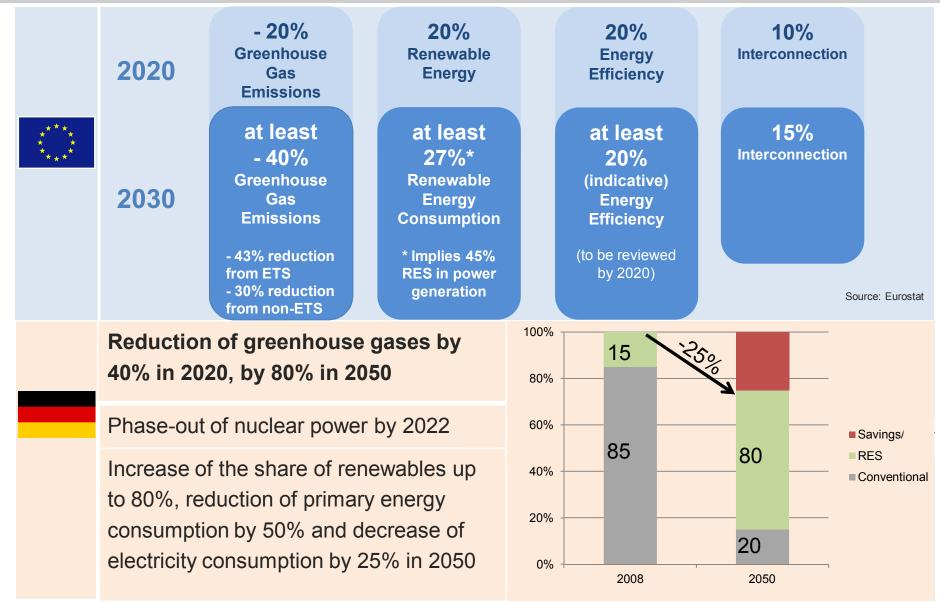




VGB PowerTech e.V.|FOLIE 5

2. Energy Policy Framework in Europe





Reference year for CO₂-reduction:1990

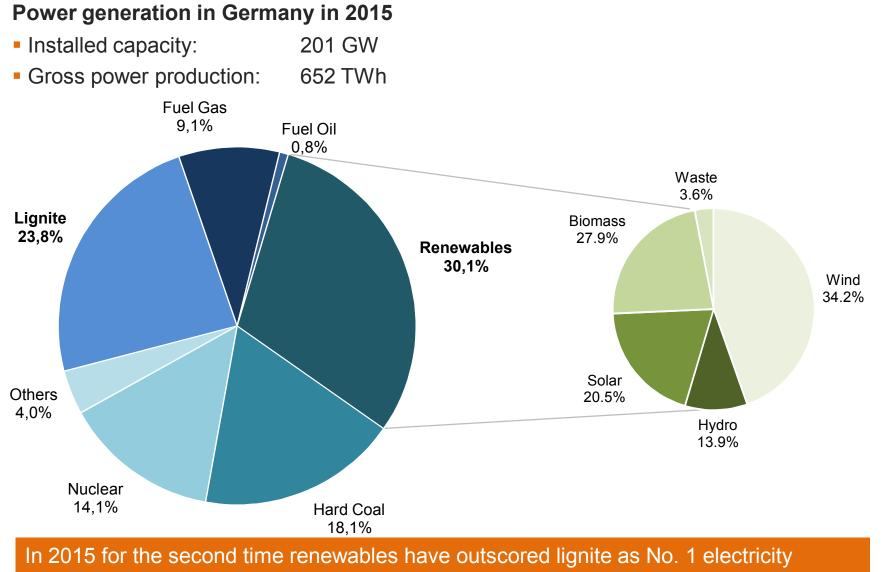
VGB PowerTech e.V.|FOLIE 6

6

5

2. Germany as an energy role model



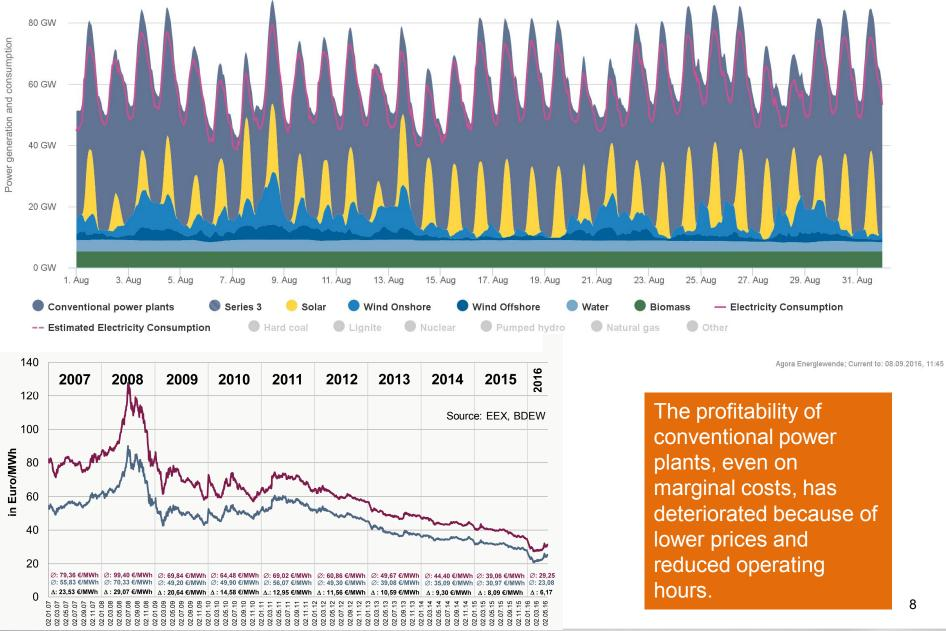


generation source.

🚡 🛃 🛣 🔬 🟦

2. Electricity Production in Germany





VGB PowerTech e.V.|FOLIE 8

🜆 🛃 🛣 🏦

2. Some more consequences of German "Energiewende"



Volume (GWh) Costs (Mill. €) 2010 2011 2012 2013 2014 2015 2010 2011 2012 2013 2014 2015 source: German Regulator BNetzA

Development of TSO redispatch measures in Germany 2015

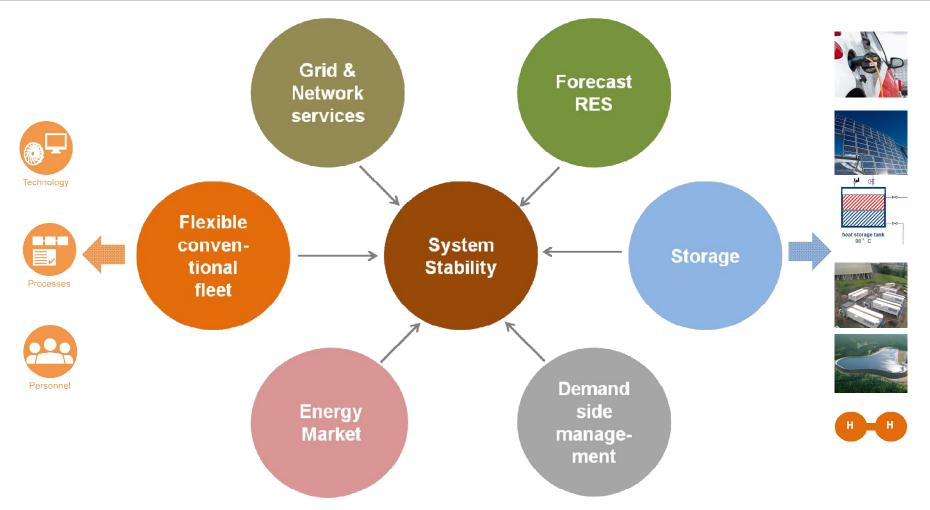
Total costs of TSO load management increased to appr. 1,3 billion € in 2015. In 2020 German TSO estimate further increase to 5 billion €.

A recent study showed total Energiewende costs of 150 billion € until 2015 (power sector only). Until 2025 total costs are estimated to exceed 520 billion €.



3. What keeps the grid stable?



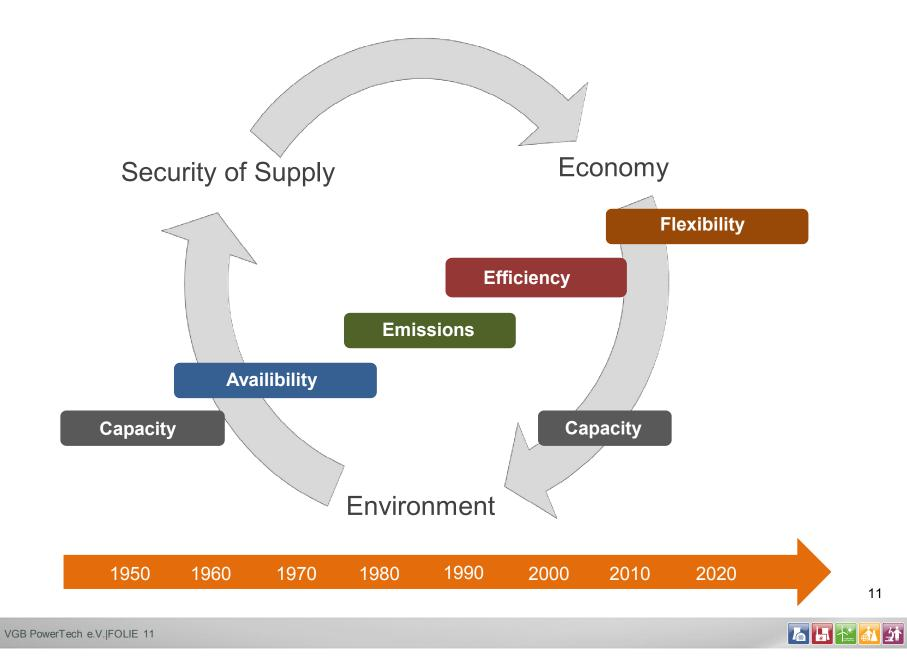


Achieving system stability is key to a successful energy transition. Therefore a flexible conventional power plant fleet is essential.



3. What have been drivers in power generation?



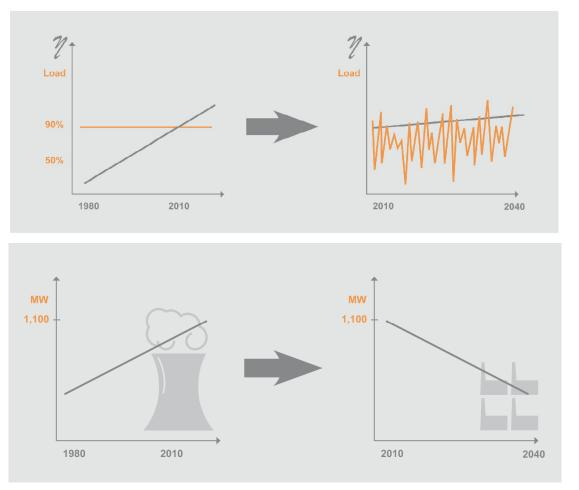


3. It is all about flexibility



The energy systems transforms from centralized and fossil-based to decentralized and renewablefocussed.

- → the value of flexibility will overrule the value of efficiency
- → the economy of scales will be replaced by a low-cost & low-risk approach



Technology development and O & M concepts need to adapt to the changed market requirements. A new thinking towards smaller, flexible, low-cost plants is required.





Main flexibility contributors are: high load gradients, low minimum load, short ramp-up times

Flexible conventional fleet

| Plant type | Hard-coal | Lignite | CCGT | Gas Turbine |
|--------------------------------------|--------------|--------------|---------------|---------------|
| Load gradient [% / min] | 2/4/8 | 2/4/8 | 4 / 6 / 12 | 8 / 12 / 15 |
| in the load range [%] | 40 to 90 | 50 to 90 | 40* to 90 | 40* to 90 |
| Minimum load [%] | 40 / 25 / 15 | 60 / 40 / 20 | 50 / 40 / 30* | 50 / 40 / 20* |
| Ramp-up time Hot start <8 h [h] | 3 / 2 / 1 | 6 / 4 / 2 | 1.5 / 1 / 0,5 | < 0.1 |
| Ramp-up time Cold start >48 h [h] | 7/4/2 | 8/6/2 | 3/2/1 | < 0.1 |
| Source: VDE and own studies | | | | |

Source: VDE and own studies usual value / state of the art / potential *as per emission limits for NOx and CO

Thermal power plants are able to significantly contribute to a modern energy system. Technology development is focused on realising the flexibility potentials.



3. Reduction of minimum load

\rightarrow Boiler


- improve milling process
- increase numbers of mills
- switch to 1-mill operation
- advanced flame and temperature monitoring and control

→ Water Steam Cycle / Turbine

- advanced temperature monitoring system
- bypass operation
- adjust design buffer for minimum feedwater flow

→ Turbine

- advanced temperature monitoring
- improve turbine ventilation protection
- → Flue Gas Cleaning
 - improve NH₃ dosing control for DeNOx technologies
 - flue gas reheating or Eco-Bypass
 - improve pump operation regime in wet FGD process

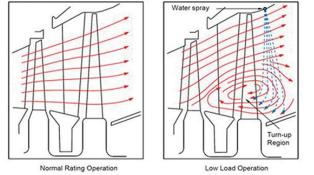






tional

fleet



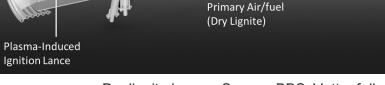
Strahlungsraum: Verdampfer

3. Shorten the ramp-up time

→ Fuel/Boiler

- separating milling and combustion process
- advanced monitoring of flames and temperatures
- advanced combustion control
- dry lignite supplementary firing
- decrease wall-thickness
- → Water Steam Cycle / Turbine
 - installing bypasses
 - matched component design
 - steam stowage
 - reconditioning of turbine rotor (first blade groove)
 - temporary heating of turbine (e.g. by hot air)
- → Auxiliaries
 - adjustment of pumps, fans and other aux. equipment (e.g. switch to variable speed-driven motors)
 - Advanced monitoring, data assessment and analysis (I&C-system upgrade)

aue)



Swirl Vane

Secondary Air 2

Secondary Air 1





Flexible

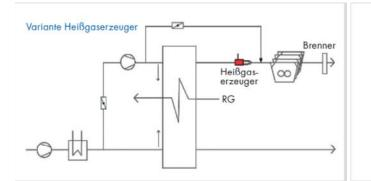
conventional

fleet

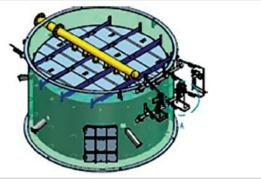
3. Fuel flexibility: enhanced coal range by imported coal



Enhance drying and pulverizing: Power Plant Weiher/Bexbach, 700 MW hard coal

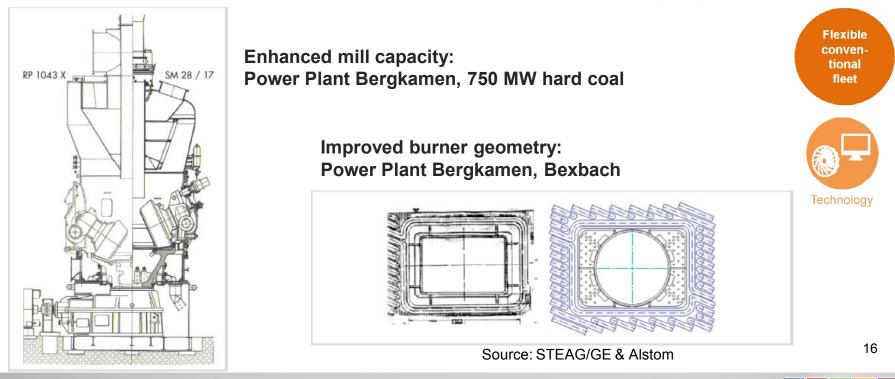


Drying and pulverizing scheme





Additional hot gas generators



VGB PowerTech e.V.|FOLIE 16



O&M:

- new operation regime for low load and fast load changes affecting all areas of the plant (from fuel supply to flue gas cleaning)
- need to develop preservation concepts
- adjustment of maintenance and overhaul strategies
- adjustment of shift-planning, staffing and organisation
- re-assessment of coal-supply and byproduct strategies
- new control and data strategies

Skills:

- flexible technologies and processes go along with high level of automation – training is essential
- familiarise the staff with new requirements arising from flexible operation
- define new requirements and rework job profiles
- long-term training strategies need to be developed for all types of personnel

Flexible conventional fleet





Flexible operation has an impact on all aspects of power plant operation. Training and skill development is as important as the implementation of new technologies.





| | Short-term storage < 30 min | Medium-term storage 1 – 5 hours | Long-term storage > 1 day up to months |
|--|---|---|--|
| Small scale & modular storage 1 kW – 1 MW | mobile storage (Lithium) | home storage + PV (Lithium) | |
| Medium scale & modular storage 1 kW – 100 MW | stationary storage (Lithium / lead-acid) | heat and stationary storage (redox flow) | |
| Large scale & central storage 100 MW – 1 GW | | pumped storage | Power to X - gas - liquid - chemicals |

Source: VGB based on Prof. Sauer, RWTH Aachen

Different technology options are available. Further technology development aiming at cost reductions is key for enhancing storage options.



4. Storage options example: batteries for short-term

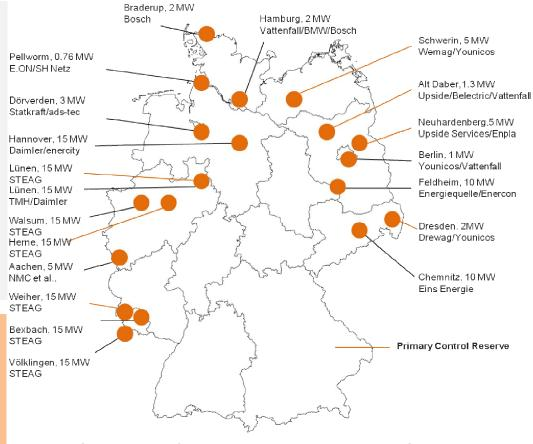


Using options:

- Provision of control power and control capacity
- Supply of back-up power
- Peak Shaving
- Black start of power plants
- Even fluctuating generation
- Control of grid voltage
- Increase of short cut current

Example: STEAG Large Battery Systems

- 90 MWel Primary Control
- Costs: 100 Mio Euro
- Containerized solution
- Implemented at 6 sites
- COD end of 2016



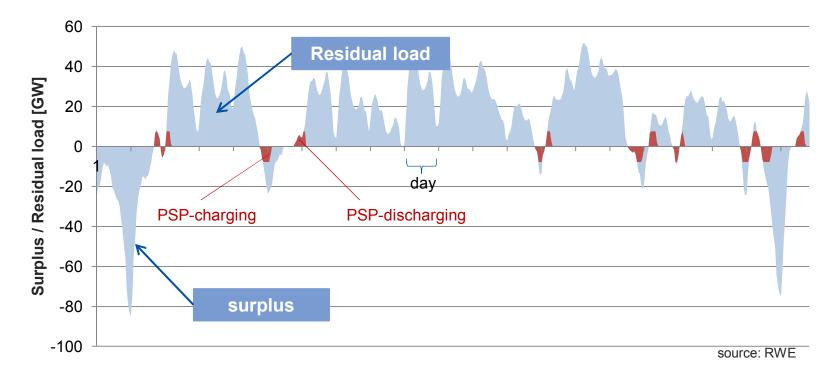
Overview of battery storage parks in Germany as of Nov 2016, source: Büro F

Large battery systems enhance the power plant operators' options for participating in the control power market.





German hydro pumped storage plants (PSP) operation over a 3 weeks period in June. Installed capacity: 39 GWh / 6,300 MW



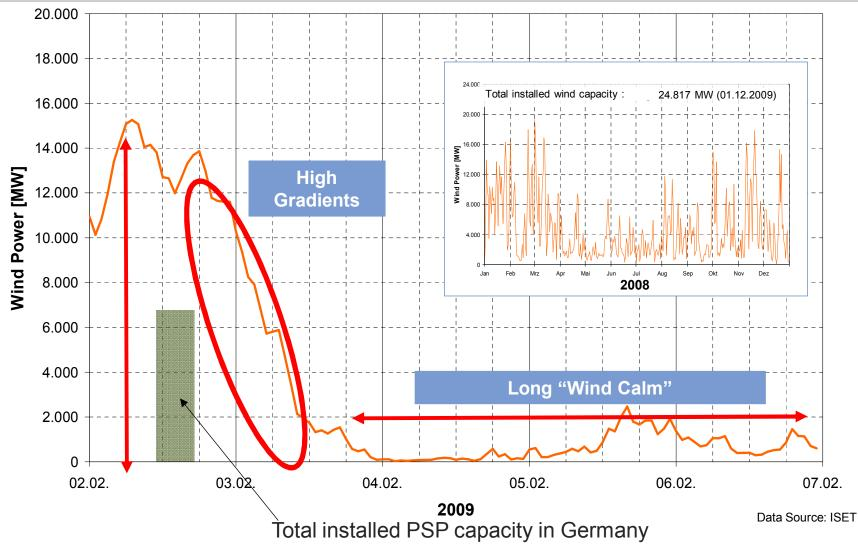
* EU FP7-project eStorage

Although PSP will not be able to resolve the storage challenge, further significant potential could be realised – 2,291 GWh according to a recent European study*.



4. Significant demand for long-term storage options





The storage solutions as of today are not sufficient – the potential needs to be assessed carefully.

🔚 🖪 🛣 🚮



5. Conclusions and outlook

- → Power Generation in Europe and Germany is driven by very ambitious de-carbonization targets.
- → An rapidly increasing share of RES generation needs a dispatchable and reliable support for meeting residual load demand and achieving system stability.
- → Flexible technologies are available for new builds as well as for existing assets, high level of automation is essential.



- → Priorities for conventional power plants have changed from efficiency and economies of scale to flexibility and costs.
- \rightarrow The presently available energy storage solutions have only limited potential.
- → Market conditions currently hardly allow a minimum of investment and business a new political framework is needed

Conventional power plants are still needed in Europe even in times of decarbonisation and energy transition but they are currently struggling.





धन्यवाद

Thank you for your interest!

Contact:

Dr. Oliver Then Head of Power Plant and Environmental Technologies Deilbachtal 173 45257 Essen / Germany Phone: +49 201 8128 250 Mobile: +49 160 844 44 50 <u>oliver.then@vgb.org</u>





